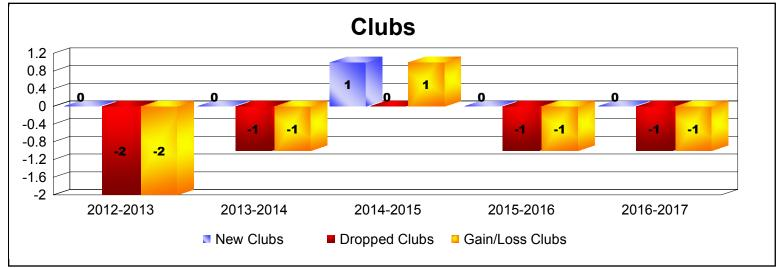
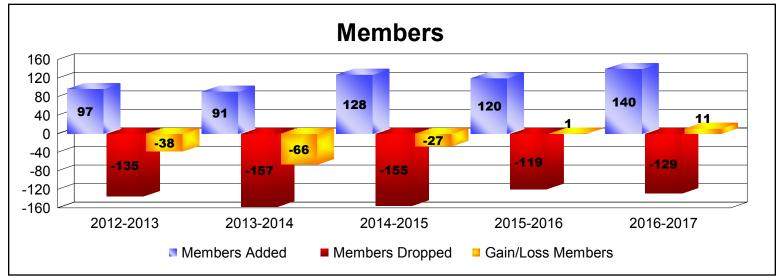
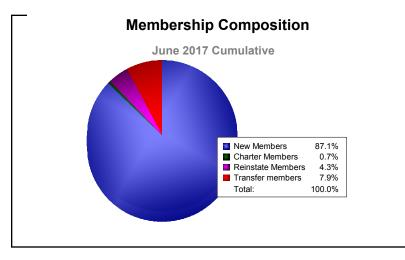
District A 2

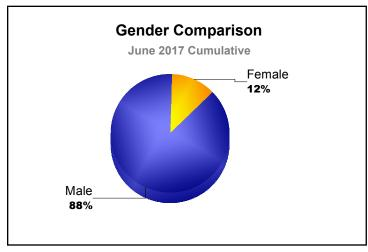
As of June 2017 Cumulative

Year	New Clubs	Dropped Clubs	Gain/ Loss Clubs	New Members	Charter Members	Reinstate Members	Transfer Members	Total Member Added	Total Members Dropped	Gain/ Loss Members
2012-2013	0	-2	-2	80	0	6	11	97	-135	-38
2013-2014	0	-1	-1	74	0	6	11	91	-157	-66
2014-2015	1	0	1	97	22	3	6	128	-155	-27
2015-2016	0	-1	-1	105	1	2	12	120	-119	1
2016-2017	0	-1	-1	122	1	6	11	140	-129	11
Average	0	-1	-1	96	5	5	10	115	-139	-24









MBR0065 Page 1 of 1 7/21/2017 12:48:53PM